

OPUS 9.2 Upgrade Information Sessions

Presented to: Faculty and Advisors XXXX ##, 2018



Today's Agenda

- Introduction
- User Support Structure
- Live Demo & User Testing
- Comments/Questions
- Screen shots for navigation and information



User Support Structure

- End Users
 - School Liaison, Department Administrator, Faculty, Advisor
- Office of the University Registrar (OUR)
 - Business Analysts
- SIS Team
 - Enterprise PeopleSoft Analysts (Kurt, Christine)
- LITS/Tech Team
 - Developers, Programmers
- Oracle (PeopleSoft Vendor)



Live Demo and User Testing

- Basic User Interface and Experience
 - Homepages
 - Tiles and Collections
 - Navigation
- The Faculty and Advisor Experience
- The Student Experience
- Feedback



Summary

- The major change is with the Student Experience
- The Faculty and Advisor Experience change is with navigation only
- General information: it.emory.edu/opus/opus_upgrade.html
- Resources for students:
 it.emory.edu/opus/how_to.html
- OPUS Mobile m.opus.emory.edu



Comments/Questions?



Faculty and Advisor Homepage

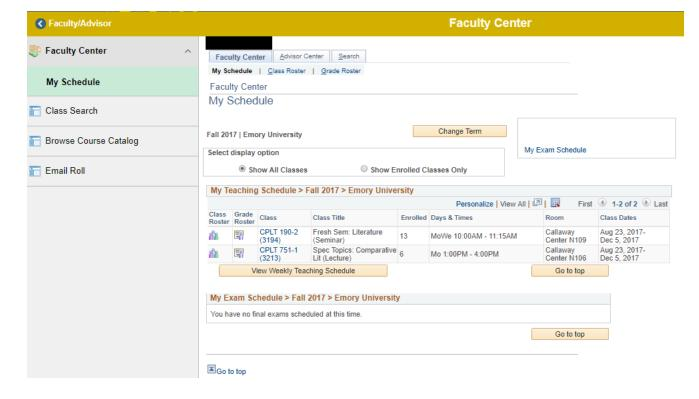
- If you only have the Faculty role, you will only see the Faculty Center tile
- If you only have the Advisor role, you will only see the Academic Advising and GER/GEP tiles
- If you have both roles, you will see all tiles





Faculty Center

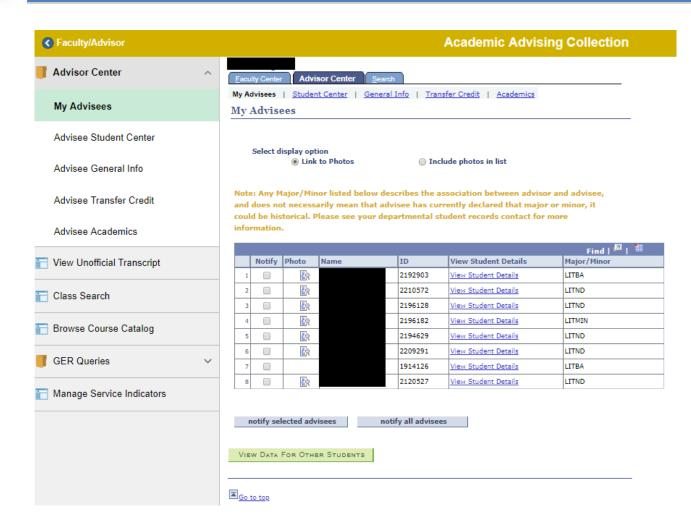
- The Faculty
 Center you are
 familiar with is
 the same.
- You have the ability search classes or browse the course catalog
- If you have advisor responsibilities, you still see the Advisor Center tab





Advisor Center

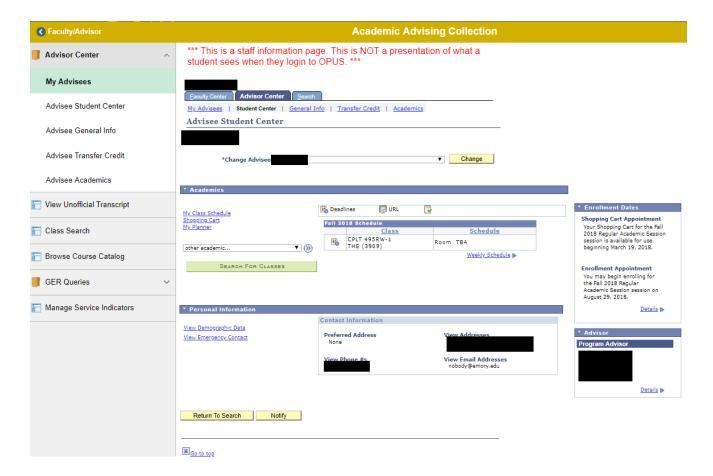
- The Advisor
 Center you are
 familiar with is
 the same.
- You have the ability search classes or browse the course catalog
- If you have faculty responsibilities, you still see the Faculty Center tab





Advisor – View Student Details

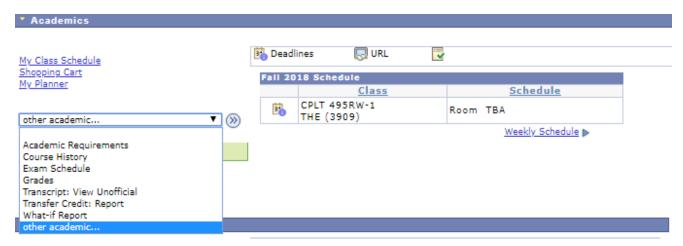
Student Center page has some minor changes.





Advisor – other academic...

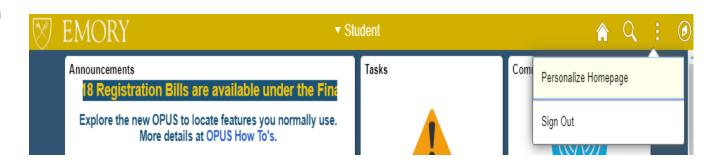
 You still have the ability to retrieve academic information on the student.

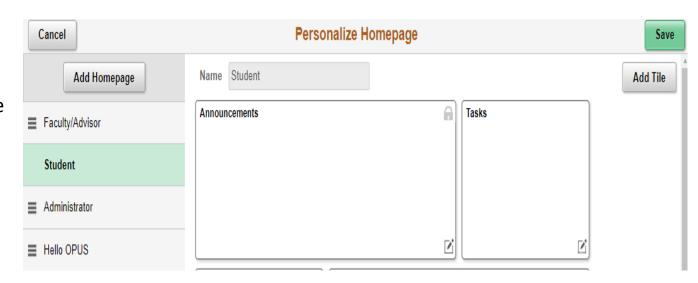




Reorder Homepages

- Click the Action icon in the top right corner
- Personalize Homepage
- Drag the homepage you want to land on when you log in to the top of the list
- Click Save in the to right corner







Mobile OPUS

- Another way to access OPUS.
- Phone, Tablet, or Computer
- Faculty/Advisor/ Student
- Faculty and Advisor have read-only access

m.opus.emory.edu

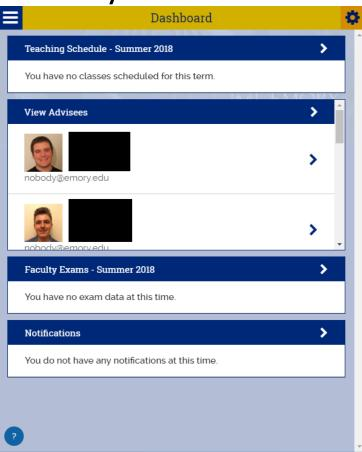




Mobile OPUS

- Faculty can see schedule
- Advisors can see
 a list of advisees

m.opus.emory.edu





Mobile OPUS

Left side menu

m.opus.emory.edu

